NURSING HOME IN PONT-SUR-YONNE

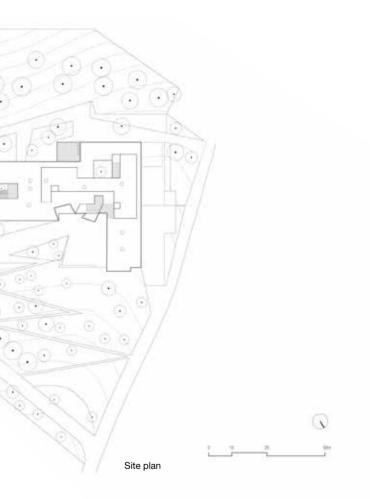
HOW TO PRODUCE A LIVING SPACE THAT HIGHLY RESPECTS THE DIGNITY OF THE RESIDENTS

> Program: Nursing home for dependent elderly people Location: Pont-sur-Yonne, France Design: Dominique Coulon & associés Photos: David Romero-Uzeda Developer: Lamy-Delettrez Nursing Home Plot area: 9,950m² Building area: 5,395m² Cost: 9,304,560 Euros



Project Background

Two points are highlighted: 1. The building is certified to high energy performance standards. The exterior insulation confers good inertia and provides a high level of thermal The building blends into the sloping landscape of Pont-sur-Yonne. The dark blocks house the 96 rooms; the main entrance is arranged around a courtyard resembling a village square, facing the Yonne valley. comfort.



Design Strategy

2. In drawing up this project, particular care has been paid to use and functionality. Everything has been done to use routes, natural light and materials to best advantage, producing living spaces which respect the dignity of their residents.



The dark volumes appear hollowed out, with a tumble of geometric shapes folded into these starkly white hollows. There are views of the scenery on all sides; the terraces look towards the river.

The common areas of the living spaces are arranged to benefit from the energy of light from the south, with wide openings looking out over the park.




Two planted patios provide the building with depth.

All traffic routes have natural light, making them ideal for strolling. They widen with changes of direction, accommodating sitting areas in warm shades of pink and red where ergonomically designed banquettes are conducive to group conversations among the residents.













Basement floor plan

- 1. Kitchen and food storage
- Staff dressing room—women
 Staff dressing room—men
- 4. Maintenance and waste rooms
 5. Technical rooms

- Iechnical rooms
 Multipurpose room
 Union room
 Courtyard
 Deliveries area
 Loading area
 Crawl space






Particular attention has been paid to making the collective areas both fluid and transparent. The dining rooms occupy a central balcony position looking towards the lobby, opening broadly to the south. Sheltered terraces are a further addition to the residents' quality of life.

Ground floor plan

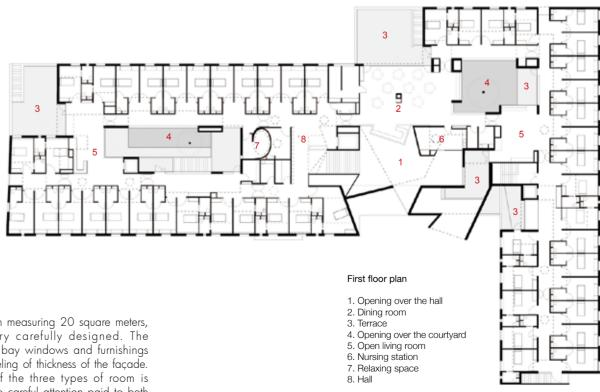
- 1. Hall Hall
 Dining room
 Multipurpose room
 Secretary room
 Administration room
 Meeting room 7. Nursing room 8. Medical consultory 9. Nursing station
- 10. Pharmacy











The rooms, each measuring 20 square meters, have been very carefully designed. The combination of bay windows and furnishings reinforces the feeling of thickness of the façade. The diversity of the three types of room is enhanced by the careful attention paid to both color and solar orientation.

