

# 25m section

# 'Simone Veil' group of schools in Colombes France

the dense urban fabric, opposite a park and straddling the maintenance richness to traffic routes. workshops for the new tram line.

gardens. The group also includes a sports hall, a canteen, a library, and courtyard, offering a glimpse of the multi-coloured playground, which

scooped out of the facades serve as facets, attracting the light and colours transform the space, expanding it to create a place for educational reflecting it back. Many of the traffic routes are lateralised, making them stimulation. The 'Simone Veil' group of schools forms a structural element in the urban varied and bright. A number of patios irrigate the heart of the building, composition of the new eco-neighbourhood. It is tightly embedded in bringing natural light into its thickness. Internal transparencies add extra This project avoids all form of repetition. The light, the materials used, and

On the town side, the building offers a rustic texture. Strips of untreated The building is on three levels. The plot of land is small, and the roof areas wood (with the bark left on) emphasise the corresponding roughness. Photography: Eugeni Pons, Guillaume Wittmann, David Romero-Uzeda are used to house the elementary school's classrooms and educational

The ground floor has the advantage of transparency through the covered

out-of-school childcare facilities. The building is very thick; the hollows is intended to be a very autonomous and artificial universe. The bright

the traffic routes create micro-events. These fragments come together in a



### ground floor

A year children's nursey classroom 107

4 years children's nursey classroom 103

5 years children's nursey classroom 103

sleeping room 104

physical education room 105

sports hall 1,06

nursey direction room 107

meeting + teacher's room 1,08

no recretion room 1,07

meeting + teacher's room 1,08

no recretion room 1,07

meeting + teacher's room 1,08

no recretion room 1,11

heating and ventification room 1,11

heating and ventification room 1,11

void over nursey courtyard 1,13

1,10

1,10

1,10

1,10

1,10

1,10

1,10

1,10

1,10

1,10

1,10

1,10

1,10

1,10

1,10

1,10

1,10

1,10

1,10

1,10

1,10

1,10

1,10

1,10

1,10

1,10

1,10

1,10

1,10

1,10

1,10

1,10

1,10

1,10

1,10

1,10

1,10

1,10

1,10

1,10

1,10

1,10

1,10

1,10

1,10

1,10

1,10

1,10

1,10

1,10

1,10

1,10

1,10

1,10

1,10

1,10

1,10

1,10

1,10

1,10

1,10

1,10

1,10

1,10

1,10

1,10

1,10

1,10

1,10

1,10

1,10

1,10

1,10

1,10

1,10

1,10

1,10

1,10

1,10

1,10

1,10

1,10

1,10

1,10

1,10

1,10

1,10

1,10

1,10

1,10

1,10

1,10

1,10

1,10

1,10

1,10

1,10

1,10

1,10

1,10

1,10

1,10

1,10

1,10

1,10

1,10

1,10

1,10

1,10

1,10

1,10

1,10

1,10

1,10

1,10

1,10

1,10

1,10

1,10

1,10

1,10

1,10

1,10

1,10

1,10

1,10

1,10

1,10

1,10

1,10

1,10

1,10

1,10

1,10

1,10

1,10

1,10

1,10

1,10

1,10

1,10

1,10

1,10

1,10

1,10

1,10

1,10

1,10

1,10

1,10

1,10

1,10

1,10

1,10

1,10

1,10

1,10

1,10

1,10

1,10

1,10

1,10

1,10

1,10

1,10

1,10

1,10

1,10

1,10

1,10

1,10

1,10

1,10

1,10

1,10

1,10

1,10

1,10

1,10

1,10

1,10

1,10

1,10

1,10

1,10

1,10

1,10

1,10

1,10

1,10

1,10

1,10

1,10

1,10

1,10

1,10

1,10

1,10

1,10

1,10

1,10

1,10

1,10

1,10

1,10

1,10

1,10

1,10

1,10

1,10

1,10

1,10

1,10

1,10

1,10

1,10

1,10

1,10

1,10

1,10

1,10

1,10

1,10

1,10

1,10

1,10

1,10

1,10

1,10

1,10

1,10

1,10

1,10

1,10

1,10

1,10

1,10

1,10

1,10

1,10

1,10

1,10

1,10

1,10

1,10

1,10

1,10

1,10

1,10

1,10

1,10

1,10

1,10

1,10

1,10

1,10

1,10

1,10

1,10

1,10

#### 2nd floor

leisure center hall 0.02 workshop 0.03

sleeping room 0.05 teachers' room 0.06

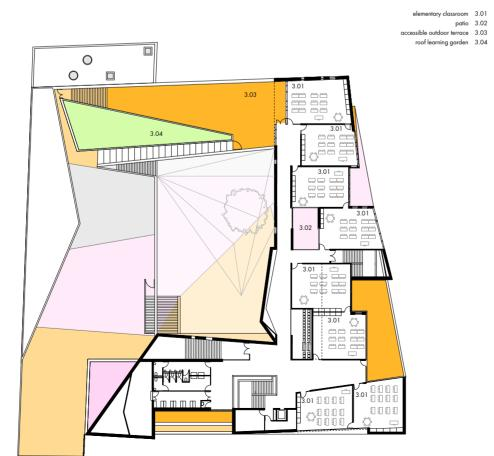
nursery dinning room 0.07

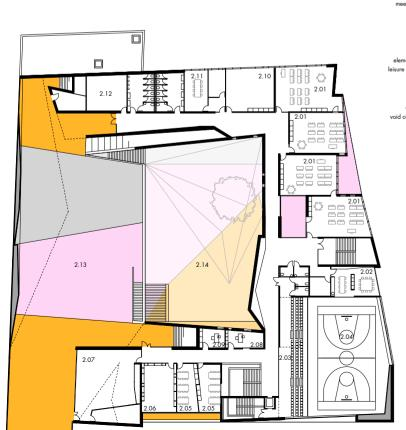
nursery courtyard 0.08 bicycle room 0.09

reception and common room 0.13
reception and common room 0.14
elementary dinning room 0.15
kitchen 0.16
waste room 0.17

motricity room 0.10 nursery library 0.11 elementary hall 0.12

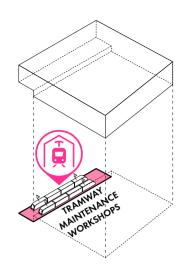
- elementary classroom 2.01 meeting + teachers' room 2.02 bleachers 2.03
- void over sport hall 2.04 workshop 2.05 library 2.06
- multipurpose room 2.07
  elementary direction room 2.08
  leisure centre direction room 2.09
- support classroom 2.10 teachers' room 2.11
- ventilation room 2.12
- elementary courtyard 2.13 void over nursery courtyard 2.14



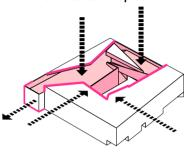


0.05

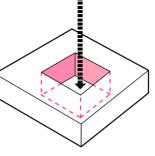
0.06



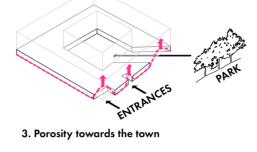
1. The building covers the tramway maintenance workshops.



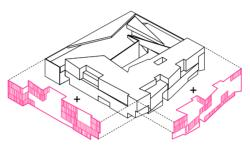
4. Geometrical deformations to create schoolyards



2. Compact volume / central void



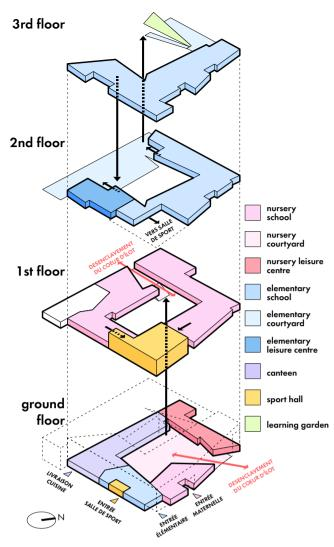
5. Coloured cavities as multiple facets capturing sunlight



6. The rough wooden slats offer a rustic texture

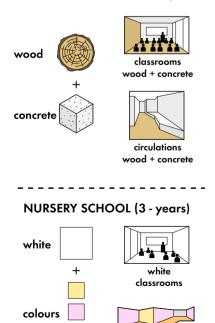






# program

ELEMENTARY SCHOOL (6 - 11 years)



2 different universes









# **Dominique Coulon & associés**

## Home for dependent elderly people and nursing home in Orbec

France

This care and retirement home has been built in the heart of the Normandy bocage near the village of Orbec. The building follows the sloping curve of Each of the living units fits into one section of the building, and all are the hillside, and is visible from the valley.

with the result that the building both blends into the larger landscape and conventional colours of the hospital environment. reflects the rural nature of the site. The under-faces of the overhangs and the white walls of the base produce a feeling of lightness.

connected to a south-facing street, backed by the hill. This arrangement Photography: Eugeni Pons gives views through the building from one side to the other, with light To reduce the visual impact of this imposing building, we felt it preferable punctuating the traffic routes and achieving maximum variety. The colour

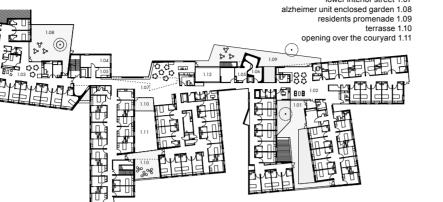
to divide it up. We achieved the desired effect by using the colour green, red destructures the space and adds dynamic. We have avoided using the

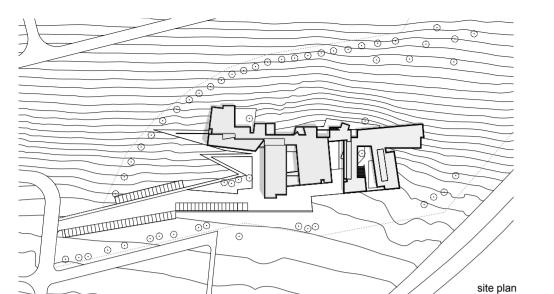
The building has been designed to enhance the living and walking areas. Its strength lies in its relationship with the landscape.



## 1st floor

- nursing home main entrance 1.01
- nursing home main entrance 1.01
  nursing home units 1.02
  alzheimer unit 1.03
  physiotherapy 1.04
  hairdressing 1.05
  snoezelen relaxing space 1.06
  lower interior street 1.07





#### 2nd floor

- alzheimer unit 2.01 upper interior street 2.02 void over the 1st floor 2.03 terrasse 2.04









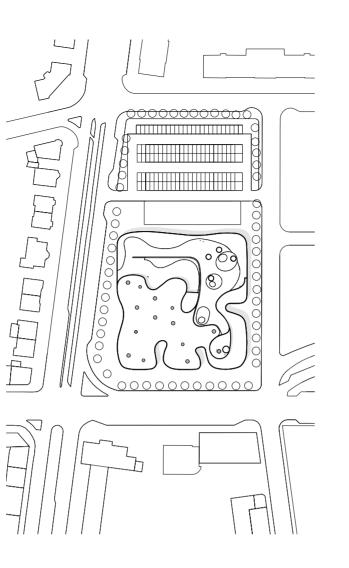
















# **Dominique Coulon & associés**

# Media library [Third-Place] in Thionville

France

This project has the ambition of becoming a new model for media libraries. The programme calls the functions of a media library into question, lending it the content of a "third place" - a place where members of the public become actors in their own condition, a place for creation as well as reception. In association with the basic programme, the building includes various activities in the programme blend into each other, creating a dynamic arrangement. The building comes up close to the crown of plane trees – this is the first thickness to act as a filter from the street, apparently gather in a group. playing with this first colonnade of plant-life.

The facade serves as an unfurling ribbon that serves as a backdrop to the the ribbon dips, the better to contain it, rising again where it stands further eludes the Euclidean space and its preference for straight lines. back. In the hollows, the border between the interior space and the urban building visually. The hollow and solid sections produce an ambiguity

between inside and outside, questioning the borders of the public space. a plastic arts room, etc. They are defined as cocoons where people are Space becomes uncertain: it ceases to have clear outlines, and calls itself cut off from the other universes, escaping from the collective area. The into question in practical terms.

Light spreads out along the ribbon, and the ribbon distributes the light to on their area of influence and on their scale. The colour and the materials the area right in the heart of the building. A garden ramp offers another of the principal space bring out variations of light and colouring that escape route to the outside, leading upwards to a summer bar, the contrast with the material nature of the bubbles. culminating point of the architectural promenade. The garden extends areas for displays, creation, music studios, and a café-restaurant. The the indoor walkway, getting closer to the line of the horizon; the town The space is fluid, and the multiple routes offer constantly renewed disappears, leaving just the crown of plane trees to dialogue with the sky. New uses become possible: people can take a nap, picnic, read outside, or universes. The unfolding of the outer envelope accentuates this impression

The building rests on a principle of independent, irregular systems. generates a "plastic acoustic" that lends this new place an atmosphere Stacking these simple systems, each with their own logic, creates tension different universes contained in the programme. At its closest to the street, in the space and in how it is read. In this way, the optical perceptive space fluidity. There is no unequivocal reading of the space; the perception one

space is less clear and makes it possible to come closer, to embrace the The bubbles contain very specific elements of the programme, such as a storytelling area, language laboratories, places for playing video games, Photography: Eugeni Pons, David Romero-Uzeda

bubbles are the last refuge, the most intimate part of the building. They do not respond to Cartesian logic either. The distance between them depends

viewpoints. The promenade turns into a process of revealing the various of infinite space. In this "ineffable" space, the notion of gravity seems to disappear – the roof and walls appear to float. This sophistication which transports and re-examines the relationship with the body and has of it reveals a complexity and an unexpected richness. It is a place of

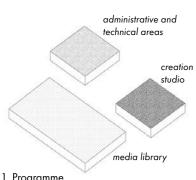




ground floor

universe 1 - forum 1
universe 2 - multimedia 2
universe 3 - literature 3
universe 4 - teenagers 4
universe 5 - small children 5
universe 6 - documentation area 6
group studio - multifunction 7
group studio / video games 8
group studio / storytelling area 9
permanent display 10
temporary display 11
cellar 12
large exhibition hall 13
multipurpose hall 14
creation and broadcasting studio 15
plastic arts workshop 16
administrative area 17
patio / sloping garden leading to terrace roof 18





1. Programme



2. Interaction between the different programmes



3. Patio



4. Ramp / terrace roof



5. Compact mass of the programme / open-plan layout of the media library



6. Interaction between the open-plan layout and the compact part of the programme



7. The six universes of the media library + creation studio



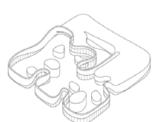
8. Hierarchisation of the relationships between the different universes



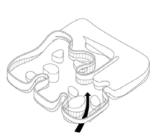
9. Interface between the universes



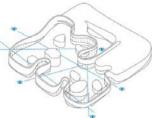
10. Position of bubbles



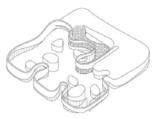
11. Curve of glazed facade following the shape of the wall



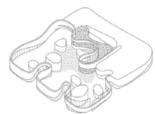
12. Entrance arrangements



13. Areas of transparency generated by the facade



14. Sloping garden leading towards the terrace roof



15. Spatial continuity of interior and exterior accentuated by floor covering and ground surface



16. Vertical circulation and summer bar as the culminating point of the garden slope





18. Existing crown of trees as the final thickness of the building





